

Qué hay de nuevo > What's New in ESP > What's New in ESP

What's New in ESP

2020-07-24 - Jennifer S - What's New in ESP

ESP Web and Websites Updates

- "ALL" Markets Option When Searching
- Enhanced Published Presentation Pages
- New Websites Templates Available
- Ability to Remove "New" Flag

ESP Orders and CRM Updates

- <u>Ability to Remove Selected Imprint Location</u>
- <u>QuickBooks Online Integration Improvements</u>
- Related Links Shown First when Adding a Task to an Order
- Vendor Notes on Service Line Items

"ALL" Markets Option When Searching

When using the Advanced Search in ESP Web, the ability to search in both the US and Canadian markets simultaneously is now available via the "ALL" option.

Market

Countries the products can be shipped to

O USA

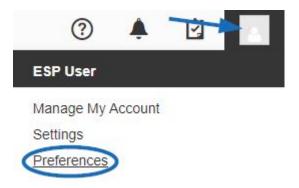


Canada

After doing a search within "ALL" markets, an option will appear in guided navigation to select a specific market, if desired.

10,264 results from 616 Suppliers	
Q. Search within	Go
You've selected	lear All Save
Category	
MUGS & STEINS	Remove 😣
Quantity	Apply
Category	-
Price	
Market	•
USA	9,439
Canada	3,321
Supplier	•
Supplier Rating	*

Additionally, the markets can be set to "ALL" as a default using the Preferences area. Click on the avatar and then click on the Preferences link.



In the View tab of the Preferences window, there is a section where the default Market can be chosen. Select "All Products, Suppliers, and Decorators" and then click on the Save button.

Choose the default Market View Products, Suppliers and Decorators by which country they ship to

All Products, Suppliers and Decorators


USA

Canada

Return to Top

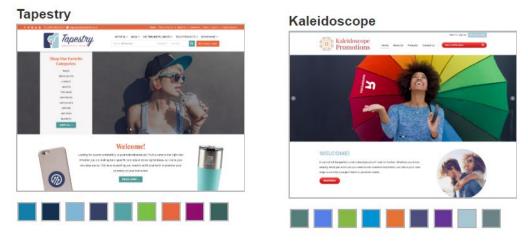
Enhanced Published Presentation Page

When a presentation is published to an ESP Website or Company Store, the products and pricing are displayed with a sleek, clean design and new slideshow ability.



New Websites Templates Available

There are two new ESP Website templates available, one for distributors (Tapestry) and one for suppliers (Kaleidoscope). These templates will be available for selection in the Edit Website Design - Template and Colors section of the ESP Websites Admin.



Return to Top


Ability to Remove "New" Flag

This capability is available to both distributors and suppliers who are creating products.

- For suppliers: When adding a product to ESP or copying an existing one, because the item is new to ESP, it will be displayed with the "New" flag.
- For distributors: When creating custom products and copy an existing supplier product, because the product is new to the distributor's company the system considers it a new product by default and adds the "New" flag.



When editing a product, the checkbox for the "New" flag is located in the Basic Details tab.



It is important to note that this action cannot be undone. If the new box is unchecked, a warning will be displayed.



After clicking on "OK", saving the item, and making it active, the "New" flag will be removed from the product listing.

Return to Top

Ability to Remove Selected Imprint Location

When configuring the decoration options for a product, distributors are now able to clear their imprint location selections using the "X" in the imprint location dropdown.

Configuration	Decoration	Instructions	Shipping	Sales Tax	
Imprint Location #	1 Each side		Each sid	le	

The "X" is available when configuring a product for order and also when editing the decoration information within the order.

Return to Top

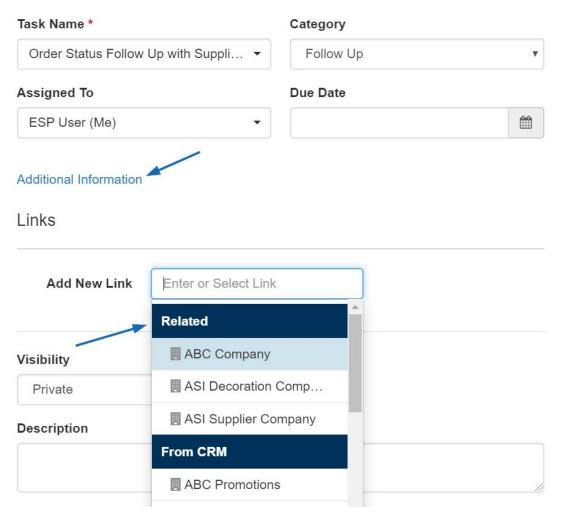
QuickBooks Online Integration Improvements

The integration between ESP and QuickBooks Online has been enhanced for increased connectivity between the two applications. Additionally, admins will be notified one week prior to a QuickBooks Online authentication expiration and are able to control the integration settings to re-authenticate their account.

Return to Top

Related Links Shown First when Adding a Task to an Order

When adding a task to an order and linking it, any companies or customers associated directly within that order will be listed first in the Related section. After creating a new task, the option to link to a company or contact will be available by clicking on the Additional Information link. Then, use the Add a New Link dropdown to view the Related options first, followed by all available companies and contacts within the CRM.



Return to Top

Vendor Notes on Service Line Items

When creating an order and adding service line items from the supplier, such as freight or shipping, distributors will now have the option to enter notes for the vendor which will appear on the purchase order.

To do this, use the dropdown to select the type of service.

Add Product	•	Add Service	•	Add Title
		Freight Shipping & Service Ch		-

Then, enter the information in the Vendor Notes box. If desired, the distributor can select the "Visible" checkbox to make these notes appear on customer facing documents (such as

quotes and/or invoices) as well. Click on Save when finished.

Add Service			×
Title		Туре	
Free Shipping Promo		Shipping	•
Vendor		Vendor Notes	Visible
ASI Supplier Company	x -	Coupon code: <u>FS2020</u> .	

The notes for the service line item will now be included on the supplier facing order

documentation, as well as on customer facing sales documents if the Visible checkbox was marked.

ASI Tech Training 4800 Street RD Feasterville Trevose, PA 19053		Purchase Order # Total (USD):		1002
US support@asicentral.com				\$400.00
Sales Person ESP User	Order Date 02/25/2020			
ASI Supplier Company			Ship To ABC Company 4800 Street Ros Trevose, PA 190 United States	
Free Shipping Promo				
		Quantity	Cost	Tota
		1	\$0.00	\$0.00
Vendor Notes: Coupon code: FS2020.				
Ceramic Mug			Produ	ct #: ABC123
Generic ceramic mug, great for all occasions.				
		Quantity	Cost	Total Cost

Return to Top